## 10 Year Plan for Oregon

**Prototype Screenshots** 

Sean McSpaden, Oregon Deputy State CIO

## 10-Year Plan for Oregon

About Us

Contact Us

10-Year Plan For Oregon

Enterprise Leadership
Team

Improving Government

Regulatory Streamlining Initiative

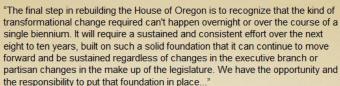
Department of Administrative Services

COO Home

10-YEAR
PLAN FOR OREGON

REBUILDING OREGON'S HOUSE

The 10-Year Plan for Oregon seeks to create a strategic plan for state government services with defined outcomes for delivering programs and services efficiently within available resources. It calls for the strategic plan to consider the following guiding principles:



- Governor John A. Kitzhaber, M.D., Inaugural Speech, January 10, 2011

The 2013-15 Governor's Balanced Budget marks a significant departure from previous biennial budgets. It was prepared with a long-term framework to guide it. It is built on strategic priorities and outcomes, rather than existing programs, and it aims to achieve ambitious goals over the next decade. This budget shifts away from stand-alone agency initiatives, instead emphasizing five cross-cutting priorities that Oregonians have identified as critical to securing a prosperous future: Education, Jobs and Innovation, Healthy People, Safety and Healthy Environment.

This outcomes-based budget targets investments to meet specific 10-year goals. It is driven by five guiding principles:

Common Vision

Develop a statewide vision for the state investment now and in the future.

Defined Outcomes

Define specific outcomes with clear accountability to Oregon's citizens.

Fiscal Sustainability

Deliver programs and services efficiently within available resources.

**Outcomes for Oregonians** 

**Education Outcome Area** 

Jobs and Innovation Outcome Area

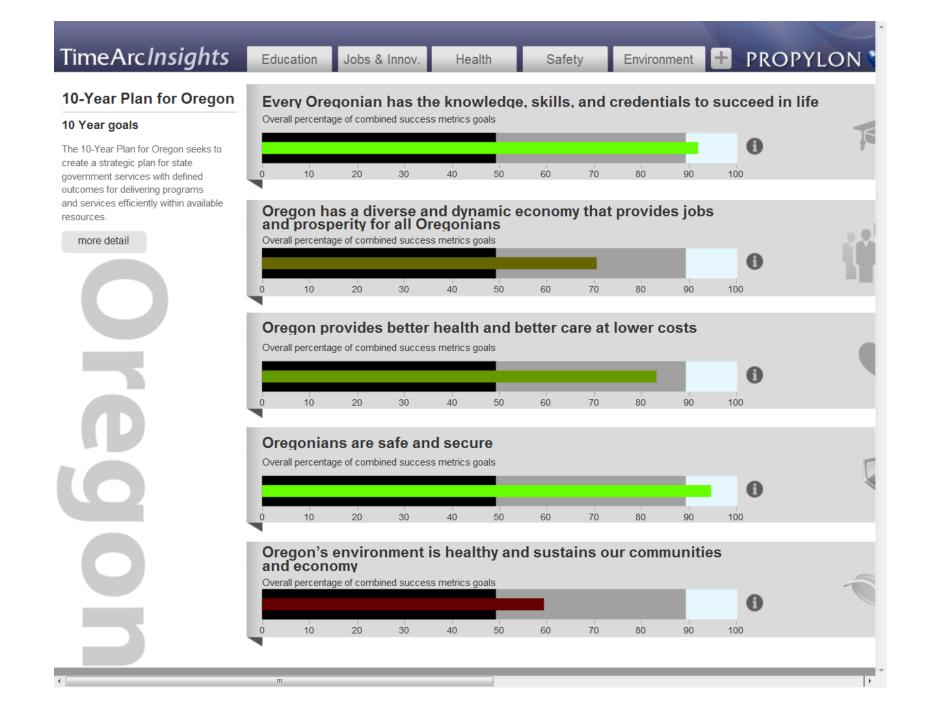
Healthy People Outcome

Safety Outcome Area

Healthy Environment Outcome Area

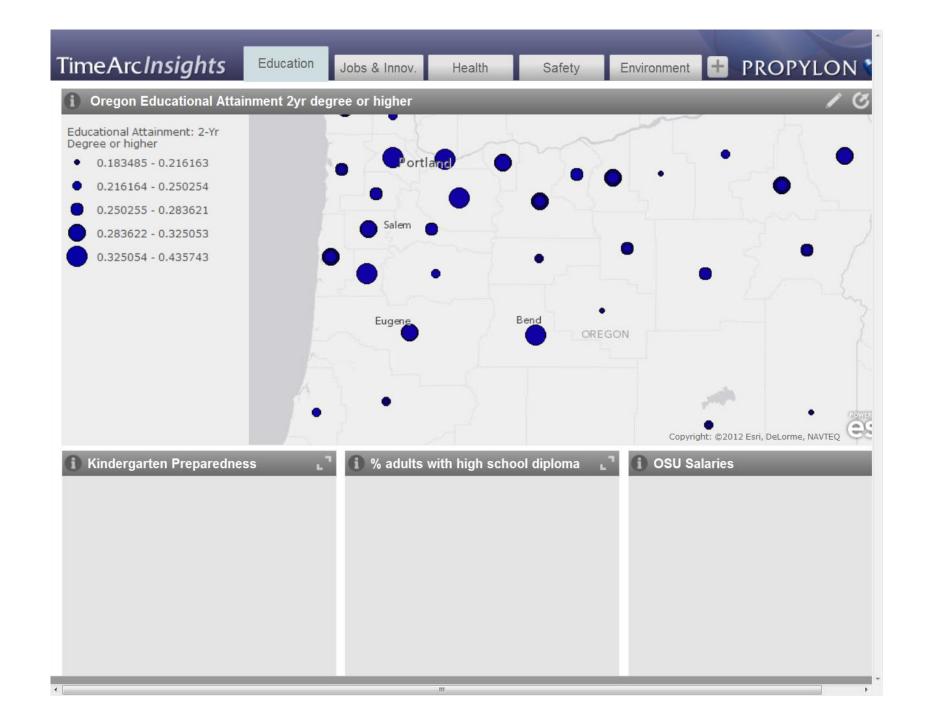
2013-15 Governor's Balanced Budget

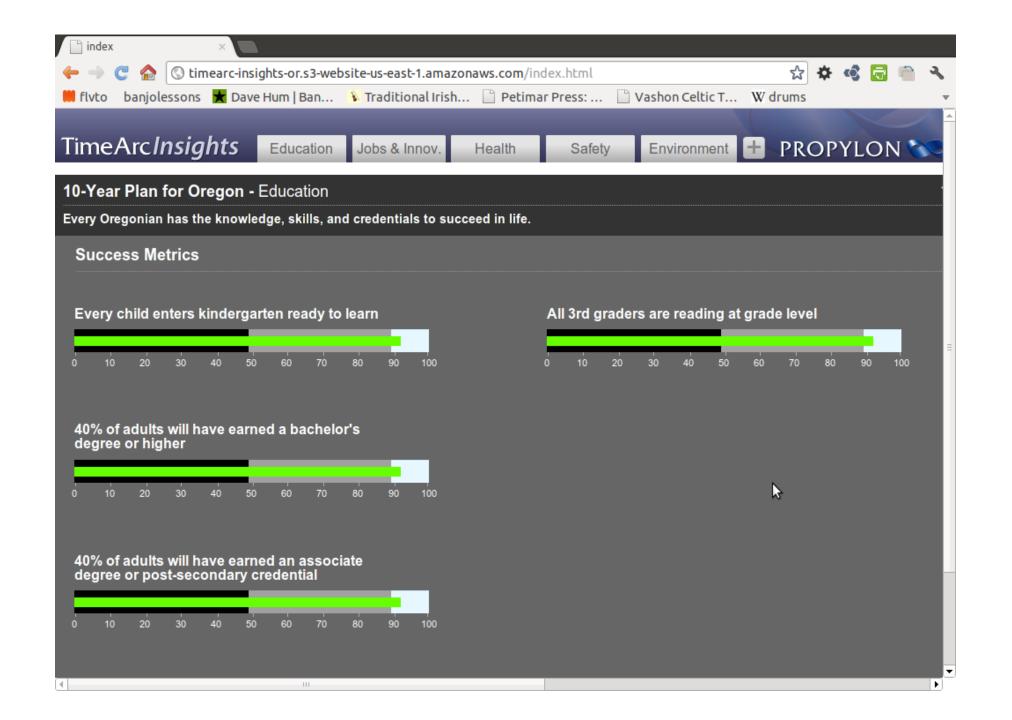
Outcome-Based Budgeting



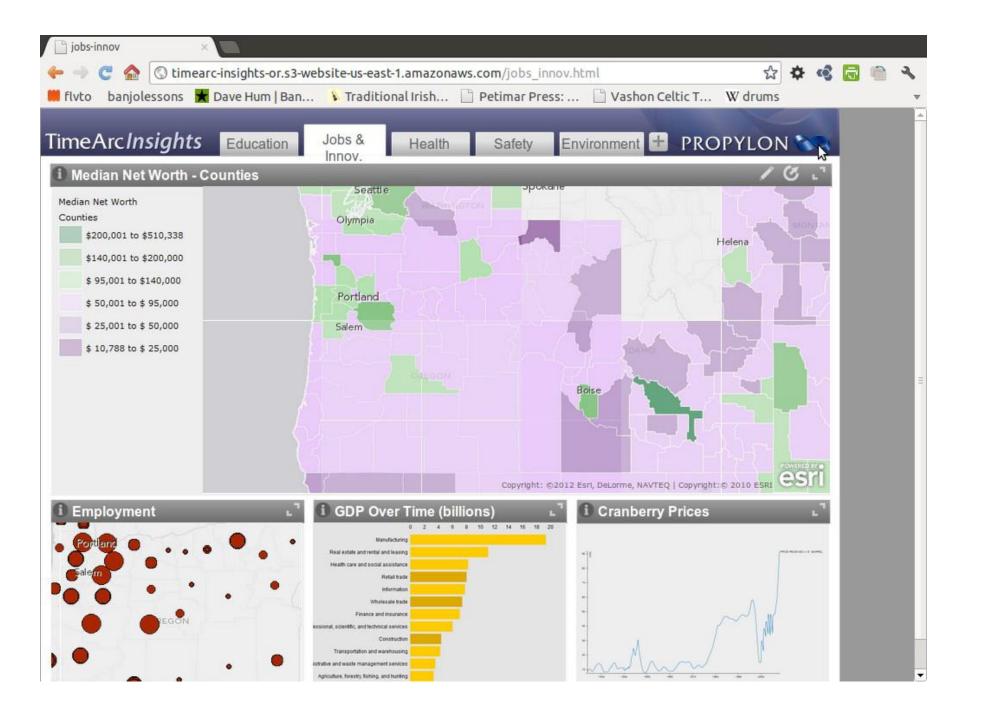
Education: 10-Year Goals, Strategies & Metrics

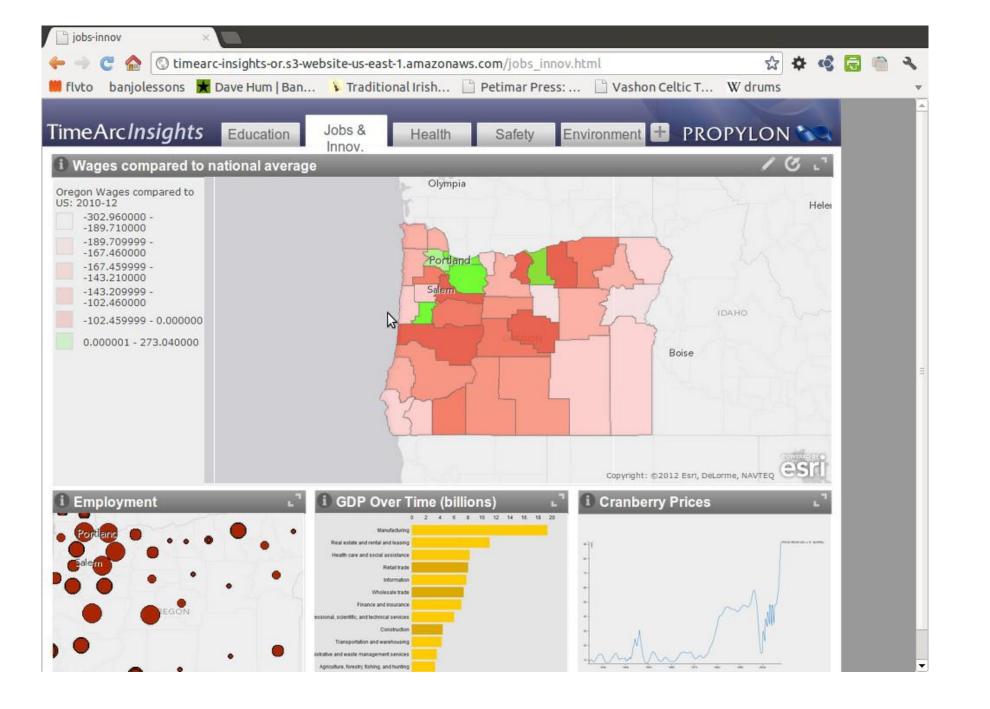
10-YEAR GOAL What we want to accomplish	STRATEGIES  How we get there	SUCCESS METRICS  How we measure progress
Every Oregonian has the knowledge, skills, and credentials to succeed in life.	<ul> <li>Align funding, outcomes, and education strategies across the entire continuum of a child's development – from birth to k-12 to post-secondary education and training.</li> <li>Streamline early childhood services and invest in Oregon kids from an early age so they are set up to succeed before they enter kindergarten.</li> <li>Use early screening to identify and help students who need it most.</li> <li>Create an aligned set of learning standards, assessment tools, and support systems for all students.</li> <li>Create the longitudinal data system that supports assessment and achievement from kindergarten to college.</li> <li>Make college more affordable and accessible for all low- and middle-income students.</li> <li>Replicate successful programs and practices being used in our top schools across the state.</li> <li>Revamp workforce training to better align with employer needs.</li> <li>Promote Science, Technology, Engineering, Arts and Math (STEAM) programs.</li> <li>Provide students – particularly underserved students and their families – with monitoring and support to ensure they're on track for high school graduation and the realization of their post-secondary aspirations.</li> <li>Provide resources to educators to increase educator effectiveness and diversity through better training, mentorship, and professional development.</li> <li>Promote parent and family involvement in their children's success.</li> <li>Make a strategic investment in a campaign to help schools, families, and community partners ensure that all children are reading at grade level by third grade.</li> </ul>	Every child enters kindergarten ready to learn.  All 3rd graders are reading at grade level.  Achieve "40-40-20" by the year 2025:      40% of adults will have earned a bachelor's degree or higher.      40% of adults will have earned an associate degree or post- secondary credential.      20% of adults will have earned a high school diploma or the equivalent.





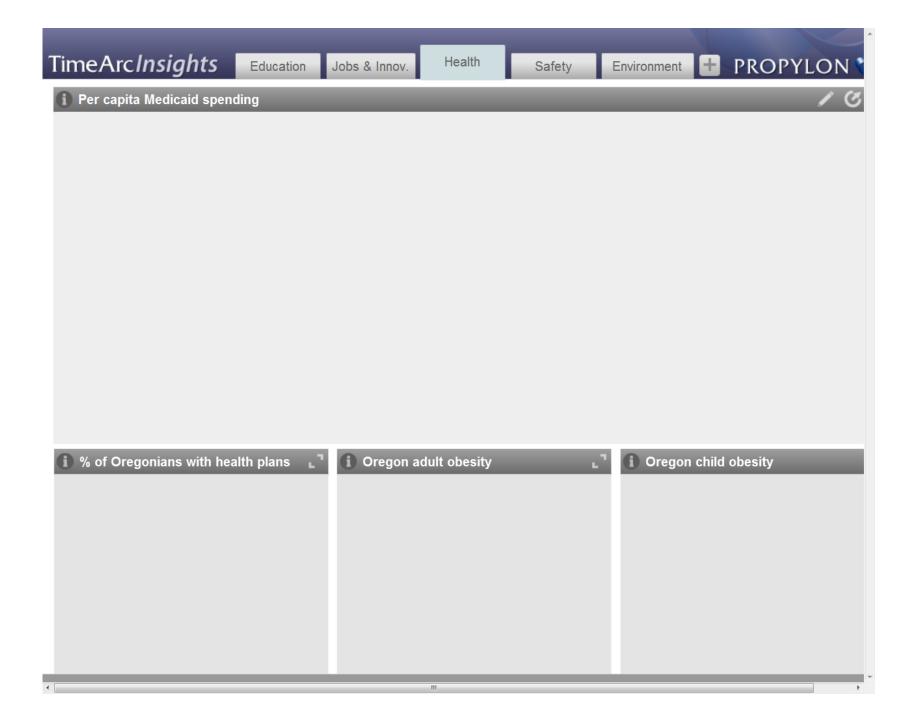
10-YEAR GOAL What we want to accomplish	STRATEGIES  How we get there	SUCCESS METRICS  How we measure progress
Oregon has a diverse and dynamic economy that provides jobs and prosperity for all Oregonians.	<ul> <li>Prepare Oregon's workforce for the 21st century economy.</li> <li>Drive down the cost of doing business in Oregon by reforming major cost drivers like health care.</li> <li>Grow Oregon's traded sector and industry clusters.</li> <li>Leverage Oregon's global competitive advantage for industries like advanced manufacturing, clean technology, high technology, forestry products, specialty agriculture and apparel.</li> <li>Seed innovation and bring new ideas to market through Signature Research Centers.</li> <li>Increase access to capital, markets, and support for small businesses.</li> <li>Improve the regulatory environment for large and small businesses.</li> <li>Leverage private dollars for investments in local infrastructure.</li> <li>Revamp workforce training to better align with employer needs.</li> <li>Support regional solutions and align local, regional, and state economic development priorities.</li> <li>Increase access to opportunities for state contracts among minority- and womenowned businesses.</li> <li>Maintain a balance of sustainable timber supply and environmental protection on private, state, and forest lands.</li> <li>Improve access to water, land and lower energy costs for agriculture.</li> </ul>	<ul> <li>25,000 net new jobs are created per year.</li> <li>Oregonians are earning family wages with per capita income exceeding the national average.</li> <li>The objectives of the Oregon Business Plan are met.</li> <li>The value of Oregon's agricultural production and net farm income increases by an average of 5% per year over the next 10 years.</li> <li>State contracts with minority- or womenowned businesses meet or exceed 10% of the value of all agency contracts every year where eligible firms exist.</li> <li>More community participation directing community investment priorities.</li> </ul>





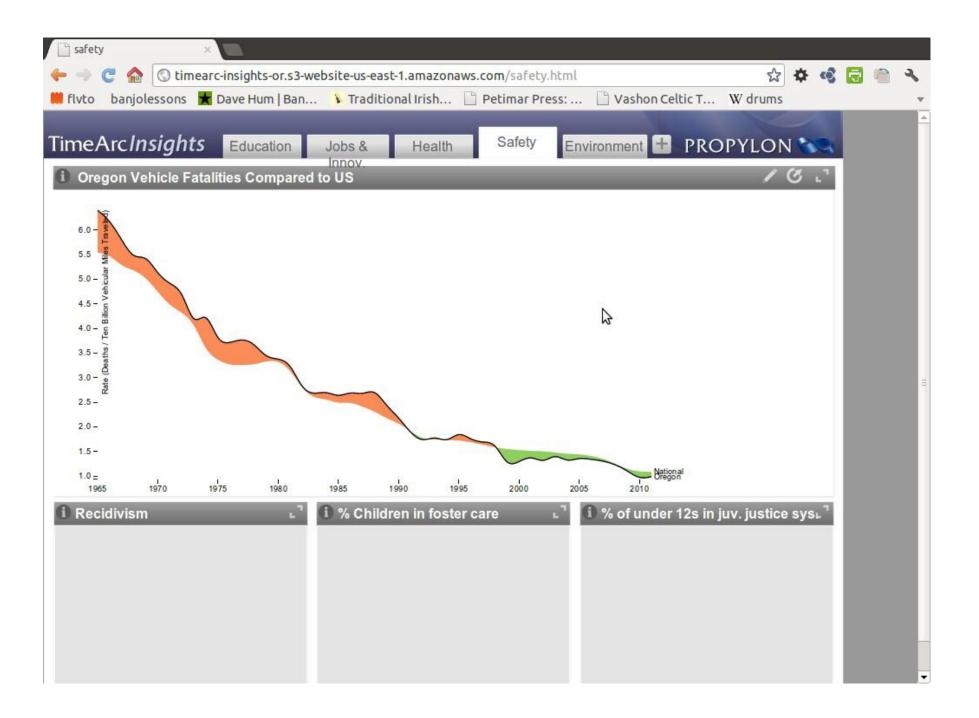
Healthy People: 10-Year Goals, Strategies & Metrics

10-YEAR GOAL What we want to accomplish	STRATEGIES  How we get there	SUCCESS METRICS  How we measure progress
Oregon provides better health and better care at lower costs.	<ul> <li>Coordinate care to focus on community-based prevention and management of chronic conditions.</li> <li>Use quality of care and performance standards that address health disparities and focus on wellness, prevention, and patient-centered care.</li> <li>Focus resources on prevention, avoiding health problems before they start.</li> <li>Ensure Oregonians have access to high-quality, low-cost health insurance through creation of Oregon's Health Insurance Exchange, allowing consumers and small businesses to compare health insurance options.</li> <li>Expand the Oregon Health Plan to Oregonians under 138% of poverty.</li> <li>Ensure patient safety and quality improvement is a key focus between patients and providers.</li> <li>Ensure low-income Oregonians and their children are able to meet their most basic needs, from access to nutritious food to affordable housing and health care.</li> <li>Improve the quality and availability of patient-centered care options for seniors and people with disabilities.</li> <li>Promote healthy food choices and physical activity.</li> <li>Improve access to food that is affordable and nutritious.</li> </ul>	<ul> <li>Per capita Medicaid health care spending is reduced by 2%, saving Oregon and the Federal Government up to \$11 billion.</li> <li>Coordinated care models are options for public and private employers as well as individuals.</li> <li>The number of uninsured Oregonians is decreased by 50%.</li> <li>Reduce adult obesity rate to less than 30%.</li> <li>Reduce childhood obesity rate to less 10%.</li> <li>Greater than 84% of babies born in Oregon will have a normal birth weight.</li> <li>Reduce adult smoking rates to below 15%.</li> </ul>



Safety: 10-Year Goals, Strategies & Metrics

What we want to How we	SS METRICS ow we re progress
investing in community corrections and local and state law enforcement.  Maintain current prison capacity to incarcerate violent offenders.  Enhance victim services, local supervision, and reentry efforts to reduce victimization, enforce victims' rights, and lower recidivism.  Give struggling families better access to the help they need to keep their kids at home and out of the foster care system.  Expand community-based supervision and support services proven to prevent crime, promote reentry, and increase self-sufficiency, family stability, and child safety.  Help vulnerable youth avoid the juvenile justice system.  Improve adult re-entry and reduce their likelihood to commit future crimes.  Reduce the impact of drug and alcohol addiction as a catalyst to crime and abuse.	es are at or eir current ew level. en rate for is decreased eer of children care and the are system is d by 17%. eer of young the juvenile stem is d by 22%. representation of color in ion, arrests, ceration is by 15%. alities are d by 25%. es spending is o 9% or less of



10-YEAR GOAL What we want to accomplish	STRATEGIES  How we get there	SUCCESS METRICS  How we measure progress
Oregon's environment is healthy and sustains our communities and economy.	<ul> <li>Implement Oregon's Ten Year Energy Action Plan.</li> <li>Build on existing and create new energy efficiency programs to keep improvement costs low for Oregon residents and businesses.</li> <li>Develop home-grown renewable energy resources.</li> <li>Diversify Oregon's power and transportation fuel supplies and create clean energy infrastructure.</li> <li>Help local governments invest in improved water and wastewater systems.</li> <li>Partner with local landowners to protect drinking water sources.</li> <li>Improve the population status of commercial and recreational fish species.</li> <li>Improve monitoring of water quality as the foundation for strategic investments in better land management.</li> <li>Improve stewardship and management of priority toxic chemicals.</li> <li>Address the disproportionate impact of environmental toxins on people who live in poverty and people of color.</li> <li>Reduce polluted runoff from urban, agricultural, and forestry uses.</li> <li>Expand the availability and use of cleaner wood stoves, cleaner vehicles and cleaner fuels.</li> <li>Reduce air pollution from wildfires, open burning, and other activities during air inversions and other weather-related events.</li> <li>Increase access and availability to transit, rail, bicycle, and pedestrian travel.</li> <li>Balance ecological and economic interests to improve the health of watersheds and fish and wildlife habitat.</li> <li>Simplify Oregon's land use program and develop new tools to sustain working farms and forestland.</li> </ul>	<ul> <li>100% of the increase in demand for electricity is met through energy efficiency and conservation.</li> <li>Greenhouse gas emissions are reduced to at least 10% below 1990 levels.</li> <li>90+% of small town drinking water systems meet high quality standards.</li> <li>At least 60% of monitored stream sites are in good to excellent condition, and water quality is improving across the state.</li> <li>Employment in commercial and recreational fishing is increased by 5%.</li> <li>High priority toxic chemicals in air, water, and land are reduced by 50%.</li> <li>The number of days that air pollution levels are unhealthy is decreased by 50%.</li> <li>Wildland forest loss is limited to 2,500 acres per year and intensive agricultural land loss to 3,500 acres per year.</li> </ul>

